# **Brooks® Metal-Sealed Pressure Controllers**

#### **General Features:**

- 1-1/8" (28.58 mm) Mechanical Platform
- High Performance Co-Planar valve
- All wetted surfaces are 32 Ra maximum to maintain particle, moisture and contamination free process conditions.
- All-Metal seals, High leak integrity (less than 1x10<sup>-10</sup> atm-cc/sec He)
- Accuracy: ±0.5% F.S., including linearity and hysteresis to assure device is controlling precisely at the desired level.
- Digital Communication options offer easy commissioning and reduced system wiring.
- Device can store 10 selectable pressure applications
- CE Compliant

# **DeviceNet<sup>™</sup> Communication Option:**

- Easy Commissioning and Reduced System-Wiring
- Accessibility of sensor, valve, calibration, tuning and diagnostic data
- MAC-ID, Baudrate rotary switches, and two bi-color status LEDs
- Vendor Specific Device-Profile, ODVA™certified
- Capable of: Polled, Bit-Strobe, Cyclic, & Change-of-State messaging, plus UCMM

# Analog I/O:

- 15-pin
- 0-5 Volt command-setpoint and pressure signals
- Single sided 15 Volt DC power supply
- Separate 'valve-override' signal
- Compatible with Brooks' Model 0150 Series secondary electronics



# **Analog I/O Pin Connections:**

Signal:	15-pin D-conn
Setpoint/Command Common	1
Pressure Signal Out	2
15V Power Supply	5
15V(unused)	6
Setpoint/Command Input	8
Power Supply Common	9
Output Signal Common	10
+5V Reference	11
Valve Override	12
Application Select Pin	13
Not Connected	3, 4, 7,14,15



## Description

Brooks Instrument's Model SLA7810/SLA7820 Pressure Controllers are 1-1/8" wide profile metal sealed instruments that accurately measure and control upstream or downstream pressure. The heart of these devices is a solid-state pressure transducer, which produces an electrical output proportional to pressure. This output signal is conditioned and then used for control valve operation. The SLA7800 Series family of pressure measurement and control products offers unparalleled flexibility and performance and is designed for use in advanced gas handling systems. The result is the most accurate, repeatable, and responsive controllers on the market today!

## **Superior Valve Technology**

The co-planar valve offers unmatched performance. Due to its simplified construction, the valve exhibits superior repeatability, stability, and response time. Instruments are less sensitive to pressure variations in the process because of the larger valve control range. The co-planar valve also offers lower leak-by rates compared to other metal sealed controllers. These advancements ensure a more stable process over time.

# **Highly Adaptable Configurations**

The 1-1/8" body offers a compact, space saving footprint. The SLA7800 Series family of pressure controllers is easily retrofitable to existing gas box designs that utilize the traditional 1-1/2" body platform. Likewise, the all-digital electronics is adaptable and allows the SLA7800 Series to serve as a direct replacement for existing analog products bringing with them greatly improved accuracy and reliability.

## **Broad Array of Communication Options**

Brooks offers the SLA7800 Series pressure controllers with a traditional 0-5 volt analog option. Brooks also offers control interface with DeviceNet<sup>™</sup>, a high-speed (up to 500k baud) digital communication network. Brooks' communication capabilities and device-profiles have been certified by the ODVA (Open DeviceNet Vendor's Association). Other network protocols are in development. Talk to your Brooks representative about your specific needs.

## **Reduced Cost of Ownership**

The Models SLA7810 and SLA7820 allow multi-gas and multi-range capabilities to reduce customer inventory. Storage and pre-programming of up to 10 pressure applications easily permits users to switch between different pressure ranges on a single device.

#### **Specifications**

#### **Performance Characteristics:**

# **Flow Ranges**

Models SLA7810 & SLA7820 Any range from 0-3 sccm to 0-30 slpm  $\rm N_2$  equivalent

#### **Control Range**

20:1 (can be application dependent)

#### **Accuracy**

Integral Pressure products: ±0.5% of F.S. including linearity and hysteresis

## Repeatability

Integral Pressure products: ±0.1% of F.S.

#### **Temperature Sensitivity**

Integral Pressure products: ±0.1% of F.S. per °C

#### **Zero Stability**

Integral Pressure products: ±0.1% of FS per 30 days

#### **Pressure Ratings:**

Maximum Pressure: 500 psig Transducer Pressure Ratings: 21.75 psia for 0 - 14.5 psia full scale 108.5 psia for 14.5 - 72.5 psia full scale 435 psia for 72.5 -290 psia full scale

# Fluid Temperature Limits

0°C to 65°C (32°F to 149°F)

## **Leak Integrity**

Inboard to Outboard: 1x10<sup>-10</sup> atm scc/sec Helium max.

#### **Ambient Temperature Limits**

Operating: 0°C to 60°C (32°F to 140°F) Non-operating: -25°C to 100°C (-13°F to 212°F)

# **Physical Characteristics:**

#### **Materials of Construction**

316L VAR, 316L, and high-alloy ferritic stainless steel.
External/internal seals: nickel
Valve seat: 316L stainless steel
Internal wetted Surface Finish 32Ra maximum.

# **Outline Dimensions**

Refer to Figures 2 and 3.

# **Process Connections**

1/4" male VCR™ (standard) C Seal (SEMI 2787.1) CS Seal (SEMI 2787.5) W Seal (SEMI 2787.3)

#### **Electrical Characteristics:**

## **Electrical Connections**

Analog I/O option: 15-pin, male

Digital I/O DeviceNet option: 5-pin Micro-Connector, male

## **Power Supply Voltage**

Analog I/O option: +15 Vdc, ±5% (traditional -15 Vdc pin is ignored)

Digital I/O DeviceNet option: 11-25 Vdc nominal = +24 Vdc

Power Requirements:	Watts, typical	Watts, max.
Analog I/O option, with valve:	3.6	4.0
DeviceNet I/O option, with valve:	6.9	7.6

## **Command-Setpoint Input (Analog option only)**

0-5 Vdc: Input will accept signals to 5.5 Vdc (110% F.S.). Input resistance: 0.5 Mohm min.

# Flow or Pressure Output (Analog I/O option only)

0-5 Vdc into 2 Kohm-minimum load. Output will indicate process-variable up to 5.5 Vdc (110% F.S.).

## Valve Override Signal (Analog I/O option only)

Left floating,unconnected or grounded

- instrument controls valve to command-setpoint

Connected to signal at or above 5.0 Volts

(+16 Vdc maximum)

- valve is forced open

Connected to signal at or below 0.0 Volts

(-1 Vdc minimum)

- valve is forced closed

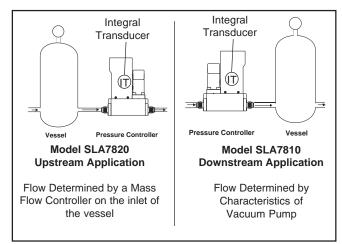


Figure 1 Typical Configurations

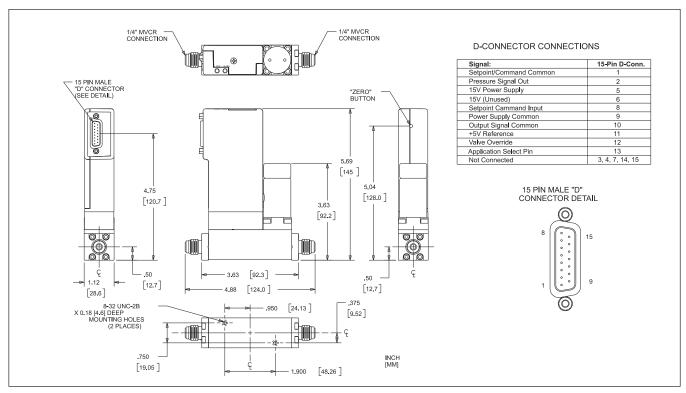


Figure 2 Model SLA7810A/SLA7820A Analog I/O Controller with 1/4" VCR Connections

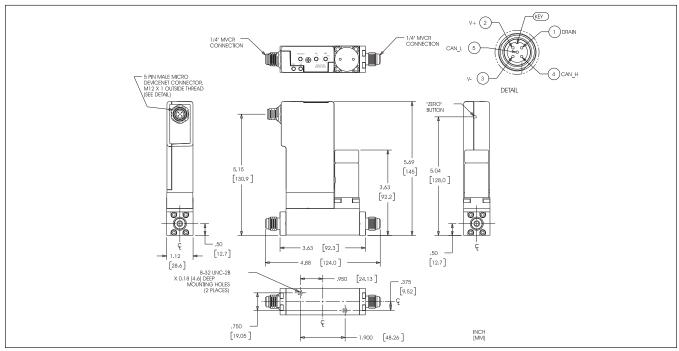


Figure 3 Model SLA7810D/SLA7820D Digital I/O DeviceNet Controller with 1-1/4" VCR Connections

#### **BROOKS SERVICE AND SUPPORT**

Brooks is committed to assuring all of our customers receive the ideal flow solution for their application, along with outstanding service and support to back it up. We operate first class repair facilities located around the world to provide rapid response and support. Each location utilizes primary standard calibration equipment to ensure accuracy and reliability for repairs and recalibration. The primary standard calibration equipment to calibrate our flow products is certified by our local Weights and Measures Authorities and traceable to the relevant International Standards.

Visit www.BrooksInstrument.com to locate the service location nearest to you.

#### START-UP SERVICE AND IN-SITU CALIBRATION

• Brooks Instrument can provide start-up service prior to operation when required, if necessary under in-situ conditions, and the results will be traceable to the relevant international quality standards.

# **CUSTOMER SEMINARS AND TRAINING**

Brooks can provide customer seminars and dedicated training to engineers, end users and maintenance persons.

#### **HELP DESK**

In case you need technical assistance:

Americas 1-888-554-FLOW

Due to Brooks Instrument's commitment to continuous improvement of our products, all specifications are subject to change without notice.

## TRADEMARKS



**Brooks Instrument** 407 West Vine Street

F (215) 362-3745

E-Mail BrooksAm@BrooksInstrument.com www.BrooksInstrument.com **Brooks Instrument** 

Neonstraat 3 6718 WX Ede, Netherlands T 31-318-549-300 F 31-318-549-309

E-Mail BrooksEu@BrooksInstrument.com

Brooks Instrument

1-4-4 Kitasuna Koto-Ku Tokyo, 136-0073 Japan T 011-81-3-5633-7100 F 011-81-3-5633-7101

E-Mail BrooksAs@BrooksInstrument.com

